# CDNsim: A Simulation Tool for Content Distribution Networks

KONSTANTINOS STAMOS Aristotle University of Thessaloniki GEORGE PALLIS University of Cyprus ATHENA VAKALI Aristotle University of Thessaloniki DIMITRIOS KATSAROS University of Thessaly and ANTONIS SIDIROPOULOS and YANNIS MANOLOPOULOS Aristotle University of Thessaloniki

Content distribution networks (CDNs) have gained considerable attention in the past few years. Hence there is need for developing frameworks for carrying out CDN simulations. In this article we present a modeling and simulation framework for CDNs, called CDNsim. CDNsim has been designated to provide a realistic simulation for CDNs, simulating the surrogate servers, the TCP/IP protocol, and the main CDN functions. The main advantages of this tool are its high performance, its extensibility, and its user interface, which is used to configure its parameters. CDNsim provides an automated environment for conducting experiments and extracting client, server, and network statistics. The purpose of CDNsim is to be used as a testbed for CDN evaluation and experimentation. This is quite useful to both the research community (to experiment with new CDN data management techniques), and for CDN developers (to evaluate profits on prior certain CDN installations).

Categories and Subject Descriptors: I.6.5 [Simulation and Modeling]: Model Development; C.2.4 [Computer-Communication Networks]: Distributed Systems

General Terms: Design, Experimentation, Measurement

Additional Key Words and Phrases: Content distribution network, trace-driven simulation, services, caching

DOI 10.1145/1734222.1734226 http://doi.acm.org/10.1145/1734222.1734226

Contact author's address: Department of Informatics, Aristotle University of Thessaloniki, 54124, Thessaloniki, Greece, email: kstamos@csd.auth.gr.

Permission to make digital or hard copies of part or all of this work for personal or classroom use is granted without fee provided that copies are not made or distributed for profit or commercial advantage and that copies show this notice on the first page or initial screen of a display along with the full citation. Copyrights for components of this work owned by others than ACM must be honored. Abstracting with credit is permitted. To copy otherwise, to republish, to post on servers, to redistribute to lists, or to use any component of this work in other works requires prior specific permission and/or a fee. Permissions may be requested from Publications Dept., ACM, Inc., 2 Penn Plaza, Suite 701, New York, NY 10121-0701 USA, fax +1 (212) 869-0481, or permissions@acm.org. © 2010 ACM 1049-3301/2010/04-ART10 \$10.00

10:2 • K. Stamos et al.

#### **ACM Reference Format:**

Stamos, K., Pallis, G., Vakali, A., Katsaros, D., Sidiropoulos, A., and Manolopoulos, Y. 2010. CDNsim: A simulation tool for content distribution networks. ACM Trans. Model. Comput. Simul. 20, 2, Article 10 (April 2010), 40 pages.

 $DOI = 10.1145/1734222.1734226 \ http://doi.acm.org/10.1145/1734222.1734226$ 

#### 1. INTRODUCTION

Congested lines, obsolete backbones, multimedia content, and increasing user population are all contributing to excessive Internet traffic. On a daily basis, users use the Internet for "resource-hungry" applications which involve content such as video, audio on-demand, and distributed data. For instance, the Internet video site YouTube hits more than 100 million videos per day [YouTube]. Estimations of YouTube's bandwidth go from 25TB/day to 200TB/day. At the same time, more and more applications (such as e-commerce, e-learning, etc.) are relying on the Web, but with high sensitivity to delays. A delay, even a few milliseconds in a Web server content (e.g., the NASDAQ stock market), may be intolerable [Bent et al. 2004].

Content distribution networks (CDNs) [Vakali and Pallis 2003] have been proposed to meet such challenges by providing a secure, uniquely reliable, scalable, and cost-effective mechanism for accelerating the delivery of Web content. A CDN is an overlay network across the Internet (an indicative CDN is depicted in Figure 1), which consists of a set of surrogate servers distributed around the world, routers, and network elements. Surrogate servers are the key elements in a CDN, acting as proxy caches that serve directly cached content to clients. They store copies of identical content, such that client requests are satisfied by the most appropriate site. Once a client requests content on an origin server (managed by a CDN), his request is directed to the appropriate CDN surrogate server. Detailed information about CDN mechanisms are presented in Rabinovich and Spatsheck [2002] and Vakali and Pallis [2003].

CDNs play a key role in the Internet infrastructure because their high enduser performance and cost savings have encouraged many Web entrepreneurs to make contracts with CDNs [Market 2006]. Currently, CDNs invest in largescale infrastructure (surrogate servers, network resources, etc.), to provide high data quality and increased security for theirs clients. CDNs continuously become more competitive by offering novel services to the public. The development of a new service usually includes high investments. Therefore it is necessary to prototype, monitor, and predict the behavior of a service in a controlled simulated environment, before and after its release to the public.

A wide range of techniques [Chen et al. 2003; Kangasharju et al. 2002; Rabinovich and Spatsheck 2002; Venkataramani et al. 2002] has been developed, implemented, and standardized for improving the performance of CDNs. However, most CDN providers do not take advantage of these techniques because the ones proposed have not been extensively evaluated by a detailed simulation testbed. Thus, the CDN administrators do not have a clear view on the costs/gains of these techniques that are to be enhanced by a CDN provider. The lack of efficient CDN simulation tools was highlighted in several works [Bent

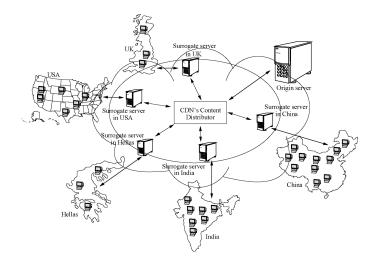


Fig. 1. A typical content distribution network.

et al. 2004; Clark et al. 2007; Chen et al. 2003; Wang et al. 2002]. Furthermore, academic CDNs [Pierre and Steen 2006; CoDeeN; CORAL], based on real testbeds like PlanetLab [Planetlab], are treated mostly as black boxes or require the voluntary involvement of many individuals. Therefore, the development of novel techniques in such environments is quite difficult or impossible.

Taking into account the high interest in CDNs [Pallis and Vakali 2006], it is crucial to develop a realistic simulation environment for them. Specifically, the goal of this work is to present a reliable and memory-efficient tool which can simulate large-scale CDNs in great detail. Such a tool is essential for software researchers and practitioners, since it would become a useful testbed for evaluating and validating the performance of CDNs. The main article's contributions are summarized in

- —developing an analytic simulation tool for CDNs, called CDNsim, taking into account the characteristics of Internet infrastructure. CDNsim was designed to support research in broad-coverage CDN services. It is a parallel discrete event trace-driven network simulation package that provides utilities and interfaces for content delivery on the Web. It also has the ability to simulate peer-to-peer (p2p) services as well as various internetwork configurations. CDNsim is scalable and robust so as to perform a wide range of CDN policies.
- --providing a graphic user interface (window-based environment) for setting all the parameters of the simulation and automating the simulation executions.

To the best of our knowledge there is no other complete suite simulating a CDN. The challenge of this tool is to become an essential evaluation tool for both the CDN scientific community, providing a simulation testbed for current research, and development activities in this area. In particular, CDNsim enables users primarily researchers and software practitioners—to evaluate and validate new policies and services under a realistic CDN infrastructure.

#### 10:4 • K. Stamos et al.

The remainder of this article is organized as follows: Section 2 reviews the related work. Section 3 presents the main features of CDNsim. Section 4 describes the architecture of the proposed CDN simulator. Section 5 presents some experimentae results for CDNsim. Section 6 presents the user interface of CDNsim. Section 7 presents two use cases of CDNsim. Section 8 discusses the value of CDNsim in practice, and Section 9 concludes.

#### 2. RELATED WORK

CDNs have gained considerable attention in the past few years. The earlier recent research on CDNs can be divided into the following four major categories:

- *—Establishing theoretical models.* Theoretical models can be used to efficiently solve the resource allocation and management problems in a CDN [Bektas and Ouveysi 2008]. In particular, mathematical models were proposed in the literature to address several issues related to where to locate surrogate servers [Qiu et al. 2001]; which content to outsource [Kangasharju et al. 2002]; to evaluate pricing models [Hosanagar et al. 2006]; and to request routing mechanisms [Oliveira and Pardalos 2005; Bektas et al. 2008]. Mathematical modeling techniques can also be used to gain insight on a variety of CDN problems that arise in practice and to determine what mitigating actions can be taken. For instance, Nguyen et al. [2005] use a Lagrangean-based solution algorithm based on a mathematical model to evaluate the effect of data clustering on the total revenue of a CDN provider. Moreover, theoretical models facilitate the solution of CDN problems by providing a generic framework on which efficient and exact solution algorithms can be devised, which are also used as benchmarks to assess a variety of heuristic methods [Laoutaris et al. 2005]. However, all these models deal with the individual problems separately, without taking into account the possible interplays between them. Therefore, while they provide valuable information, the need for simulation is not tackled where all those problems can be aggregated.
- -Developing policies for CDN infrastructure. Several issues are involved in CDNs because there are different decisions related to the CDN framework setup, content distribution and management, and request management approaches. This category deals with identifying new policies for the these issues. We do not provide any details for such methods, since this is beyond the scope of this article. For readers who are interested in this subject, a concrete paper is presented by Pallis and Vakali [2006].
- —*Developing academic CDNs.* Instead of delegating the content delivery to a commercial CDN provider, the Web content servers participate in an academic CDN with low fees. Academic CDNs are real-world systems and run in a wide-area environment, the actual Internet topology. A well-known academic CDN, Globule [Pierre and Steen 2006], is an open-source CDN operated by end-users. The Web content server participate in the Globule by adding a module to their Apache server. Another academic CDN is the CoralCDN [CORAL]. In order to use the CoralCDN, the Web content servers that participate in this network, append .nyud.net:8080 to the hostname in

a URL. Through DNS redirection, the clients with unmodified Web browsers are transparently redirected to nearby CORAL surrogate servers. Another well-known academic CDN is the CoDeeN [CoDeeN]. In order to use the CoDeeN, as previously, a prefix must be added to the hostname in a URL. Regarding the academic performance of CDNs, they offer less aggregate storage capacity than commercial CDNs and require wide adoption of the system to bring substantial performance benefits to the end-users. However, the existing academic CDNs cannot be used as testbed platforms to evaluate the efficiency of novel CDN policies.

—*Developing simulation testbed systems.* This category deals with developing a CDN simulation system, which will simulate a dedicated set of machines to reliably and efficiently distribute content to clients on behalf of the origin server. Such a testbed runs locally on a single machine, and contrary to the academic CDNs, it is a simulated environment. In the following paragraphs, we present the existing CDN simulation systems.

The CDN providers are real-time applications and are not used for research purposes. Therefore, CDN simulators are valuable tools for researchers as well as for practitioners in order to develop and evaluate CDN policies. In addition, they are economical because they can carry out experiments without the actual hardware. They are also flexible because they can, for example, simulate a link with any bandwidth and propagation delay and a router with any queue size and queue management policy. Finally, the simulation results are reproducible and easy to analyze because the simulated network environment is free of other uncontrollable factors (e.g., other unwanted external traffic), which researchers may encounter when doing experiments on real networks. These factors may also be simulated in order to maximize the realism of the simulated model.

Most existing CDN simulation systems [Bent et al. 2004; Chen et al. 2003; Kangasharju et al. 2002; Wang et al. 2002] do not take into account several critical factors, such as the bottlenecks that are likely to occur in the network, the number of sessions that can serve each network element (e.g., router, surrogate server), and so on. Thus, results may be misleading since they measure the number of traversed nodes (hops) without considering the TCP/IP network infrastructure. On the other hand, there is a wide range of network simulators [Fall], but they cannot effectively simulate the Internet infrastructure. For instance, the ns-2 simulator [NS] is a discrete-event simulation framework commonly used to simulate the TCP/IP protocol, flow-control and congestion-control mechanisms. However, it requires a huge amount of memory to simulate large-scale internetwork infrastructures.

The insufficiency of existing network generators for simulating a CDN has also been indicated by Wang et al. [2002] where the authors developed a CDN simulation environment integrating two existing simulations: the ns-2 network simulator (to simulate the Internet infrastructure) and the logsim simulator (to simulate the surrogate servers disks). However, as the authors report, this simulation model is not efficient for large-scale networks since it requires 2–6 GB of RAM, and generally takes 20 to 50 hours of wall-clock time. In order to restrict these high memory requirements, Kulkarni et al. [2003] proposed

#### 10:6 • K. Stamos et al.

		Memory	Experiments			Execution
Testbed	TCP/IP	usage	Reproducibility	Scalability	Availability	Environment
CDN simulator	Yes	High	Yes	Medium	No	simulated -
(ns2 &						local
logsim)						
CDN simula-	No (hop-	Medium	Yes	High	No	simulated -
tor [Bent	based)					local
et al. 2004;						
Chen et al.						
2003]		-				
CDN simulator	No (hop-	Low	Yes	High	No	simulated -
[Kulkarni	based)	(bloom				local
et al. 2003]		filters)				
CoDeeN	Yes	Low	No	Medium	Restricted	real - wide
	(Plan-					
	etLab)	-				
CoralCDN	Yes	Low	No	Medium	Restricted	real - wide
	(Plan-					
	etLab)	-			-	
Globule	Yes	Low	No	Low	Free - Open	real - wide
					Source	
CDNsim	Yes	Low	Yes	High	Free - Open	1
					source	local

Table I. 7	<b>Festbed</b>	Platforms	for	CDNs
------------	----------------	-----------	-----	------

to simulate the cache disks by using memory-efficient data structures, called Bloom filters. Results have shown that a prudent use of Bloom filters may achieve a considerable reduction in memory requirements for CDN simulations. However, the use of Bloom filters limits the ability to efficiently manage the storage space of surrogate servers by using cache replacement policies. Also, all the previously mentioned testbeds are not freely available to the research community for conducting simulations.

Some researchers experimented with their CDN policies on testbed platforms [Wang et al. 2004]. Such a platform is the PlanetLab [Planetlab], specifically, it is a network of computers located at universities and other Institutions around the world, forming a testbed for creating and deploying planetary-scale services, massive applications that span a significant part of the globe. In this context, both CoDeeN [CoDeeN] and CoralCDN [CORAL] are academic testbed CDNs built on top of PlanetLab. This testbed CDN consists of a network of highperformance proxy servers. The proxy servers have been deployed on many PlanetLab nodes, which behave as surrogate servers. The major limitation of such a platform is that it can be used by the users where their institutions are members of the PlanetLab consortium. Another limitation is the fact that the experiments are not reproducible on PlanetLab platform [Oppenheimer et al. 2004; Spring et al. 2005], since it does not provide a controlled environment.

From the above discussion it is evident that there are no free CDN simulation suites available to the research community. This is our primary motivation for designing CDNsim. A comparative table of the existing testbed platforms for CDNs is presented in Table I.

CDN Framework Setup	
CDN Organization	Surrogate servers & network components
Servers	Origin servers & Surrogate servers
Relationships	$Client \rightarrow Surrogate \ servers \ (inter-proxy \ communication) \rightarrow$
	Origin server
Interaction Mechanisms	Network elements interaction; Inter-cache interaction
Content Service/Types	Static content; Streaming media; Services
Content Distribution &	Management
Surrogate Servers	Any policy
Placement	
Content Selection and	Any policy
Delivery	
Content Outsourcing	Cooperative push-based; uncooperative push-based; cooperative
	pull-based; uncooperative pull-based
Cache Organization	On demand; Periodic update
Request Management	
Request Routing	DNS-based request routing
Mechanisms	

Table II.	Main	Features	of	CDNsim

# 3. CDNSIM FEATURES

From the above discussion, it is obvious that there is a lack of a reliable and scalable CDN simulator, since both CDN simulators and testbed platforms have their own limitations. CDN simulators can only simulate real-world implementations with limited detail (e.g., using a static estimate for the network transfer time). The need for developing such a software tool has also been indicated in Bent et al. [2004]. In general, the development of a complete CDN simulator, including associated application programs and network tools, is a time-consuming task because typical network or cache simulators cannot be used to simulate a CDN.

The CDNsim was developed to overcome the above problems. CDNsim is a public-source, modular and open-architecture parallel discrete-event tracedriven CDN simulation system which is based on OMNeT++ [Varga a] simulation environment and the INET framework. INET is an extension of OMNeT++ to provide network protocols like TCP/IP. The source code of CDNsim and its documentation are available from http://oswinds.csd.auth.gr/~cdnsim. In the Appendix, the fundamental concepts for the OMNeT++ are presented. CDNsim uses OMNeT++ only for the basic networking operations such as TCP/IP transmissions and for discrete-event scheduling. The request routing, content distribution, and management, as well as all the CDN characteristics, are simulated by CDNsim itself. In the following paragraphs, the main features of CDNsim are discussed (Table II).

#### 3.1 CDN Framework Setup

The main features of CDNsim framework setup can be categorized as follows:

#### 10:8 • K. Stamos et al.

- -CDN organization. In CDNsim, both the surrogate servers (which are placed at several places in the network) and the network components handle the distribution of specific content types (e.g., Web content, streaming media, and real-time video). A similar approach is also followed by most of the commercial CDN providers such as AKAMAI and Limelight Networks for CDN organization.
- —*Servers.* In a CDN infrastructure, there are two types of servers: origin and surrogate servers. The origin server (also known as Web server content) stores the origin version of resources. A surrogate server holds a replica of a resource and acts as an authoritative reference for client responses. The origin server communicates with the distributed surrogate servers to update the content stored in it. CDNsim may support in its infrastructure a largescale number of both surrogate and origin servers.
- -*Relationships.* The complex distributed architecture of a CDN exhibits different relationships between its constituent components (clients, surrogate servers, origin servers, and other network elements). In CDNsim, a client communicates through the network's elements with surrogate and origin servers. The communication between a client and a surrogate server takes place in a transparent way, where each surrogate server serves client requests from its local cache or acts as a gateway to another surrogate server or origin server. On the other hand, the surrogate servers can be simultaneously accessed and shared by many clients.
- -Interaction mechanisms. Interaction mechanisms are used for interaction among CDN components. Such interactions can be broadly classified into two types: interaction among network elements (e.g., routers) and interaction among surrogate servers. Regarding the networks element interaction, CDNsim implements an approach for signaling between servers and the network elements that forward traffic to them. This mechanism allows network elements to perform load-balancing across a set of distributed servers and redirection to other servers. From a technical point of view, it uses TCP as the transport protocol, where each server establishes a TCP connection to the network elements using a well-known port number. Messages can then be sent bidirectionally between the server and network element. All the messages consist of a fixed-length header containing the total data length and a request followed by a reply or an acknowledgment. Regarding the interaction among surrogate servers, CDNsim implements a powerful mechanism to eliminate redundancy and make better use of Internet server and bandwidth resources. It supports peering between surrogate servers without a request-response exchange taking place. Using this mechanism, we accurately determine whether a particular surrogate server caches a given object. From a technical point of view, it is currently performed via HTTP or FTP.
- -Content service/types. CDNsim supports a wide variety of Web content including static content (HTML pages, images, documents, software patches, audio and/or video files), streaming media (live or on-demand) and services (e.g., e-commerce services).

# 3.2 Content Distribution and Management

Content distribution and management issues play a significant role in CDN performance.

- —*Surrogate server placement.* Determining the network locations for surrogate servers in a network topology (known as the Web server replica placement problem) is critical for content outsourcing performance and the overall content distribution process. CDN topology should be built such that the client-perceived performance is maximized and the infrastructure cost is minimized. Therefore, effective surrogate server placement reduces the number of surrogate servers needed and the size of the content (replicated on them), in an effort to combine the high quality of services and low CDN prices. CDNsim may support a wide range of placement algorithms (greedy, which incrementally places replicas, hot spot, which places replicas near the clients generating the greatest load, and tree-based replicas) [Li et al. 1998; Qiu et al. 2001].
- -Content selection and delivery. The choice of content that should be outsourced in order to meet client needs is known as the content selection problem. Considering the huge amount of Web data, the challenge of the content-selection problem is to find a sophisticated management strategy for replication of Web content. CDNsim may support several Web data management policies [Katsaros et al. 2008; Sidiropoulos et al. 2008].
- -Content outsourcing. Under a CDN infrastructure with a given set of surrogate servers and a chosen content for delivery, it is crucial to decide which content outsourcing practice to follow [Chen et al. 2003; Kangasharju et al. 2002; Pallis et al. 2005]. CDNsim supports four content outsourcing policies: cooperative push-based, uncooperative push-based, cooperative pull-based, and uncooperative pull-based. In a cooperative push-based policy, the content is pushed (proactively) from the origin Web server to CDN surrogate servers. Initially, the content is prefetched (loaded in cache before it is accessed) to the surrogate server, and then the surrogate servers cooperate in order to reduce the replication and update cost. In this scheme, CDNsim maintains a mapping between content and surrogate servers, and each request is directed to the closest surrogate server (that has the requested object); otherwise the request is directed to the origin server. In the uncooperative push-based scheme, the content is pushed (proactively) from the origin Web server to the surrogate servers. The requests can be satisfied either at a local surrogate server or at the origin Web server, but not at a nearby surrogate server, due to the lack of informed request redirection. In cooperative pull-based approach, the clients requests are directed through DNS redirection to their closest surrogate server. The key in the cooperative pull-based approach is that the surrogate servers are cooperating with each other in case of cache misses. Finally, in the uncooperative pull-based policy, the clients' requests are directed to their closest surrogate server. If there is a cache miss and the requested content is not found, the request is directed to either a peer surrogate server of the CDNsim or to the origin server. More specifically, the

#### 10:10 • K. Stamos et al.

surrogate servers, which serve as caches, pull content from the origin server when a cache miss occurs.

-Cache organization. In order to ensure content consistency and freshness, CDNsim is ready to support either on-demand or periodic updates. In the ondemand update, the latest copy of a document is propagated to the surrogate server based on a prior request for that content. In the periodic update, the CDNsim configures its origin Web servers content to provide instructions to caches about what content is cacheable, how long different content is to be considered fresh, and when to check back with the origin server for updated content. With this approach, caches are updated in a regular fashion. However, any developer could also build its own policy or use some heuristics to deploy-organization specific caching policies [Laoutaris et al. 2005; Stamos et al. 2006].

#### 3.3 Request Management

In a CDN, there is a mechanism that redirects the clients' requests to the most appropriate surrogate server. This mechanism is responsible for routing the clients' requests to a specific surrogate server for the delivery of content. It has a global awareness of the network topology and the surrogate server content.

-Request-routing mechanisms. Request-routing mechanisms inform the client about the selection of a surrogate server, generated by the request-routing algorithms. CDNsim supports DNS-based request-routing mechanism. In this approach, the content distribution services rely on the modified DNS servers to perform the mapping between a surrogate server's symbolic name and its numerical IP address. In DNS-based request-routing, a domain name has multiple IP addresses associated to it. When a client's request comes, the DNS server of the CDNsim returns the IP addresses of servers holding the replica of the requested object. The client's DNS resolver probes the surrogate servers and chooses the surrogate server with respect to the response times to these probes. The performance and effectiveness of DNS-based requestrouting has been examined in a number of recent studies [Alzoubi et al. 2007]. The advantage of this approach is the transparency, as the services are referred to by means of their DNS names, and not their IP addresses.

# 3.4 Security Vulnerability Issues

CDN systems may face attacks such as botnets and puppetnets [Lam et al. 2006] that create flash crowd events [Ramamurthy et al. 2007], which could lead to denial of service [AkamaiReport 2008]. Specifically, flash crowds are sudden, unanticipated surges in traffic volume of request rates towards particular Web server content. Such attacks occur quite often and present significant problems to Web server content owners. For instance, in commercial Web server content, a flash crowd can lead to severe financial losses, as clients often decline to purchase the goods and search for other, more accessible Web server content. We refrain from modeling each and every type of security vulnerability, since they all create surges of requests. Instead, we provide flexibility in modeling

flash crowds. Thus, it is important to evaluate such attacks. More details about how flash crowds are incorporated in CDNsim are given in Section 7. Other attacks (e.g., routing attacks), which usually face most networking systems, are not common in CDN systems; CDNs provide monitoring services [Zhang et al. 2007] to detect such attacks.

# 4. CDNSIM ARCHITECTURE

The architecture of CDNsim is presented in this section. We define an abstract service-oriented architecture and show how this architecture is used to implement the CDNsim features which were discussed in the previous section.

# 4.1 Abstract Design

In a CDN topology we identify the following network nodes which are interconnected via network links: surrogate servers, origin servers, clients, routers, and DNS redirection servers. Each network node provides a set of services that are available to others, specifically, we identify the following two types of services:

- *—The client-server service.* It covers the case of internode communication/ interaction. For instance, the client interacts with the DNS server to retrieve the IP address of the surrogate server to which it should send a request.
- -The daemon service. It runs on the system locally and does not fit the clientserver approach. For instance, a surrogate server needs a service that periodically frees up cache space by removing unwanted objects from the local cache.

The nodes of the network topology have a common behavior; they all run a set of services. Therefore, they can be modeled by an abstract node of which all the network nodes are considered as subclasses. The abstract node provides a base for services for hosting. The individual nodes are differentiated by implementing different services. Each service either exchanges some kind of information (i.e., videos) between nodes or affects a local repository of information (i.e., local cache). All the communications are performed by exchanging messages. Hence, these observations lead us to formally define the following architectural components.

- -Information unit. It models in an abstract way any kind of information fragment that can be stored and transmitted. By using agglomerations of information units in an hierarchical form, CDNsim may represent any type of content (e.g., video files, audio, packets of media streams, text, Web pages). In a client-server type service, information units are served to the client by the server.
- -*Information set.* This component acts as a storage manager of information units. A set of policies are offered as an interface to manipulate them.
- -*Message*. Messages can be considered as envelopes that contain information that has to be exchanged between components. The information carried may be information units or any other instructions (such as reply ports) that can be interpreted by the receiver of a message.

#### 10:12 • K. Stamos et al.

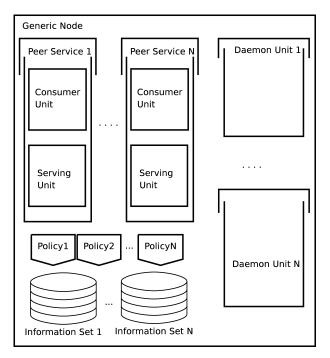


Fig. 2. Generic node and internals.

- *—Peer service.* Peer service is a component used to represent both service types (client-server and daemon). Regarding the client-server type, we may identify three distinct expressions: (a) client, (b) server, and (c) mixed. The first case is when only the client side of a service is implemented (i.e., ftp client). The second case covers the server side implementation of a service (i.e., ftp server). The last one covers the case where both (a, b) expressions coexist; imagine a p2p network (like eMule) where users may both download and serve files. This case exists in a CDN infrastructure where surrogate servers serve content but also download content from other servers. The *client* and server are implemented by two components which are called, respectively, consumer and serving unit. Both consumer and serving unit are wrapped by peer service. As far as the daemon service type is concerned, it is implemented by the daemon unit. Using daemon units, we may cause periodic events such as requests generation, bookkeeping procedures, cache cleaning and so on. Information sets, optionally, may be shared (taking into account possible deadlocks) among many peer services.
- -Generic node. This component can be extended to represent any network node such as surrogate servers, origin servers, and clients. Figure 2 depicts its internal structure and the component hierarchy. It provides the appropriate environment for hosting services. It wraps all the peer services and information sets and forwards incoming messages to the appropriate peer service according to the requested service type. Moreover, it provides the necessary network protocol interfaces for packets transmission, since the

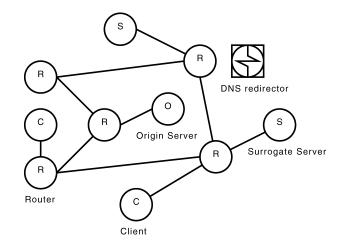


Fig. 3. The network topology.

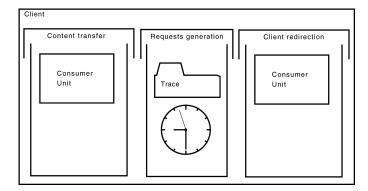


Fig. 4. The client generic node.

generic nodes are directly connected to the physical network through links. This design approach enables us to implement an extensible service-oriented CDN, where we can plug any number of new services into a surrogate server.

# 4.2 CDNsim Implementation

CDNsim is implemented by extending the preceding architectural components. In this section we present the network topology modeling and the available CDN services.

4.2.1 *CDNsim Network Topology Modeling.* The network topology of CDNsim consists of a set of nodes (generic nodes) which are interconnected via network links, as shown in Figure 3. Each node contains a compilation of services (details about them are presented in the next section) where the internal structure of each node is described as follows:

-*Client.* The client, depicted in Figure 4, is the initiator of requests to CDN. It contains the *request-generation service* (indicated in the figure by a wall

#### 10:14 K. Stamos et al.

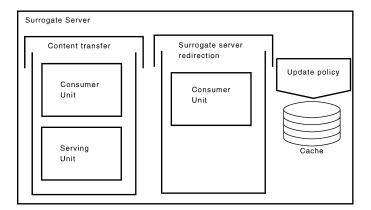


Fig. 5. The surrogate server generic node.

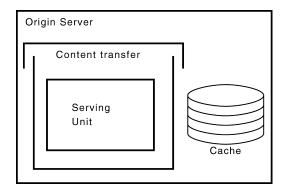
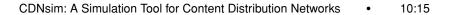


Fig. 6. The origin server generic node.

clock) which preloads the clients' requests. The requests are fulfilled and the serviced content is retrieved using the consumer unit of the *content-transfer* service. Clients are assigned to surrogate servers in order to submit their requests using the *client-redirection service*.

- -Surrogate server. Figure 5 illustrates the surrogate server, which contains the mixed *content-transfer service* because it acts both as server and client. Additionally, it includes the surrogate server-redirection service for detecting alternative servers to pull content and a local cache of finite capacity.
- -Origin server. The origin server, shown in Figure 6, wraps the serving unit of the content-transfer service and a cache that contains all the available content.
- -DNS redirector. The DNS redirector, which is shown in Figure 7, includes the serving units of all the *redirection services*.

The intermediate router nodes are provided by INET (they are excluded from the generic node architecture). When routers are configured, they are used as "black boxes," which retransmit network packets according to the current network protocol. The INET library includes options for retry timeouts, retry counts, delays concerning the Address Resolution Protocol (ARP), network



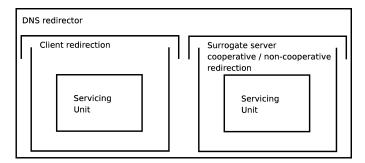


Fig. 7. The DNS redirector generic node.

datagram sizes, and so on. It should be noted that network nodes are not aware of the content of the packets. We make use of the NED language, which is suitable for modeling node hierarchy and connections, essentially building a network topology. Thus, the surrogate servers and client placement in the network is a matter of providing the desired configuration using NED. Detailed information about the NED language can be found in the OMNeT++ manual [Varga b]. The speed and propagation delay for each link can be modified (the user may use either real or artificial measurements [Sripanidkulchai et al. 2004]), and it is simulated by the INET framework. TCP/IP is the main protocol used to perform communications between services. TCP/IP and all lower-level protocols (i.e., network layer) are provided by the INET framework. An in-depth presentation of TCP/IP in INET along with tests and benchmarks can be found in Idserda [2004]. Although there are default options for the TCP/IP options, the advanced user may choose the appropriate TCP algorithm (TCPTahoe/TCPReno/TCPNoCongestionControl/DumbTCP), advertised window, maximum segment size, TTL and so on.

4.2.2 *CDNsim Services*. The CDNsim implementation supports the following CDN services:

- -Client redirection service. This service manages the client redirection process. The clients are redirected to the nearest surrogate server in terms of network distance. This distance metric is based on the Dijkstra algorithm [Dijkstra 1959], but it can be extended to include more sophisticated methodologies (such as MyXDNS [Alzoubi et al. 2007]) that include information about the load of each server. The client side of this service runs at the clients, while the server side runs at the DNS redirector. Upon a request, the client is redirected by the DNS redirector to the appropriate surrogate server by advertising the IP address and listening port.
- -Surrogate server (cooperative/noncooperative) redirection service. This service takes place during a cache miss. Specifically, the surrogate servers use one of the two instances (cooperative/noncooperative) of this service. If the cooperative service is activated, the surrogate servers are redirected through the DNS redirector to the closest surrogate server that contains the requested object. But when the noncooperative service is activated, the

# 10:16 • K. Stamos et al.

surrogate servers are directed through the DNS redirector to the origin server.

- —*Request-generation service.* This daemon service runs at the clients. At the beginning of the simulation it loads the corresponding trace file containing the requests to be made. The requests are sorted by timestamp, and each one is scheduled appropriately. The scheduled requests are performed by the clint's content-transfer service. CDNsim does not generate traffic according to some specific methodology or algorithm. The traffic patterns are defined in the trace file which can be real (i.e., Apache logs) or artificially generated by a third party tool such as Medisyn [Tang et al. 2003]. CDNsim executes the user-specified traffic.
- -Content-transfer service. This service manages the requests for content (i.e., video, audio, text, HTML pages, etc). The clients send requests to the CDN while surrogate servers attempt to satisfy them. This service implements a set of TCP applications responsible for uploading and downloading files. The number of these applications set the connection capacity of the service, and thus the "strength" of a surrogate server. A generic interface is offered that can be tweaked in order to support services such as VOIP and streaming media. The CDNsim user could use TCP dumps that contain all the TCP traffic of streaming services between peers in the form of a trace file. A TCP dump must be preprocessed in order to fit the CDNsim assumptions and message transmission logic. Such TCP dumps are available at http://content.lip6.fr/trace/viewer/1.

# 5. RESOURCES SCALING UNDER CDNSIM

This section presents a set of experiments conducted by CDNsim in order to address software bugs and performance issues. The primary goals of CDNsim implementation are to provide a bug-free environment with reasonable memory footprint and execution time.

# 5.1 Software Bugs

Security vulnerabilities in a simulation system may result from software bugs. Thus, it is important to ensure that CDNsim is free of software bugs. Taking into account that CDNsim is a desktop application and does not make use of any real networking, we focus on errors related to memory leaks and invalid memory accesses. To address these issues we evaluated CDNsim using Valgrind [Armour-Brown et al.; Nethercote and Seward 2007], an open-source memory debugger. Valgrind is a binary-code dynamic checker that detects general memory-related bugs such as memory leaks, memory corruption, and buffer overflow. Simulating every single instruction of a program, it finds errors not only in programs but also in all supporting dynamically-linked libraries. All detected errors are reported. In CDNsim, the Valgrind report does not report any errors.

Figure 8 shows the memory variations during the execution of the simulation. The x-axis represents the elapsed CPU time measured in seconds, whereas the y-axis represents the RAM consumption measured in MB. The

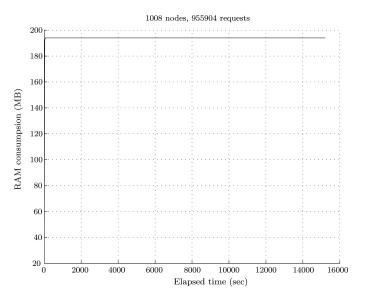


Fig. 8. Memory usage during simulation.

network contains 1008 routers, 100 surrogate servers, and 955904 requests have been served. An expected increment in memory is observed at the beginning of the simulation while the simulation environment is being built and the network is filled with network packets. After this short time period, the simulation memory footprint remains stable to the end of the simulation. This is an indication that there are no memory leaks; otherwise we would observe an increasing memory curve as more and more memory chunks would remain in the system unfreed.

# 5.2 Performance Issues

Here, we investigate how CDNsim performance is affected by varying the following:

- -Network size. CDNsim can be used to model large-scale network topologies. Figure 9 depicts how memory scales while increasing the network size. In our experiments, we used a Web site of 3000 objects and a request stream of 50000 requests. The x-axis represents the network size in nodes, whereas the y-axis represents the RAM consumption measured in MB. Using 50, 1008, and 3037 routers, we observe an almost linear increment in memory consumption as the number of nodes increases. We should note that for 3037 nodes we need about 500 MB of RAM, while using ns2 we built the same 3037 node-TCP/IP network, and we needed up to 2GB, which means four times more memory consumption than CDNsim.
- —*Network topology.* Using the GT-ITM [Zegura et al. 1996] internetwork topology generator, we generated various network topologies (pure random, Transit-stub and AS). The Transit-stub generates internetwork topologies composed of interconnected transit-stub domains. An AS-level Internet

K. Stamos et al.

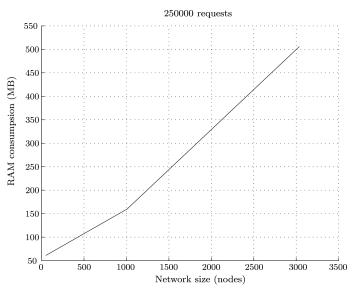


Fig. 9. Memory usage vs network size.

topology uses BGP routing data collected from a set of geographicallydispersed BGP peers. The generated topologies are the backbone of the network topology where the surrogate servers, intermediate routers, clients, and origin server are attached. The intermediate routers are simulated by using a module of the INET library that implements the necessary interfaces for Ethernet, MAC, and the various OSI layers. This module includes options about retry timeouts, retry counts, delays concerning the Address Resolution Protocol (ARP), network datagram sizes, and so on. More details can be found in the OMNeT++ manual [Varga b]. A summary of the network parameters is recorded in Table III. In our experiments we used 1000000 requests in order to observe the long-term behavior of CDNsim. As expected, we observe an increasing memory consumption as the number of nodes (routers) increased. Regarding the CPU time, we observe only small fluctuations to the recorded values. This happens because the Internet topology exhibits small world properties introduced by Watts and Strogatz [1998]. Specifically, studies have shown that the average number of hops between the nodes in the AS-level Internet topology is small, and does not change as the network grows in size [Dhamdhere and Dovrolis 2008]. Another observation is that the dominant factor regarding memory consumption between the different types of topology is the number of edges (network links). At this set, it happens that the pure random topology had the most edges, following Transit-stub and AS.

-Number of user requests. The simulation of a CDN is highly computeintensive, arises from the need to simulate a large number of end-user requests and various inter-proxy and proxy-server interactions. In general, the larger the number of end-user requests and the scale of CDN, the greater the computational requirements. Figure 10 depicts the performance of CDNsim

ACM Transactions on Modeling and Computer Simulation, Vol. 20, No. 2, Article 10, Publication date: April 2010.

10:18

	1 80	
Random	Memory (MB)	CPU time (sec)
3037 routers, 23277 links	1895.93	25964
4037 routers, 41069 links	3154.98	25712
5037 routers, 63687 links	4578.79	25483
6037 routers, 91110 links	6308.37	26706
AS	Memory (MB)	CPU time (sec)
3037 routers, 4789 links	1046.44	32122
4037 routers, 6720 links	1653.16	33854
5037 routers, 8768 links	2331.57	35858
6037 routers, 10931 links	3142.44	36128
Transit stub	Memory (MB)	CPU time (sec)
3192 routers, 6776 links	1557.77	42666
4104 routers, 8638 links	2377.88	39459
5256 routers, 12062 links	3548.08	41701
6642 routers, 15169 links	5206.1	43059

Table III. Network Topology Flavors

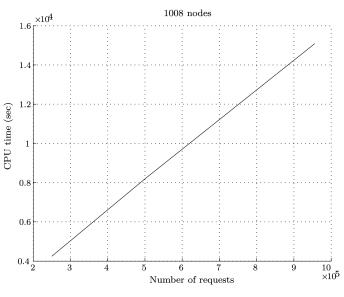


Fig. 10. CPU time vs number of requests.

regarding CPU time in terms of increasing the number of requests. The x-axis represents the number of requests, whereas, the y-axis represents the CPU time measured in seconds. CDNsim is able to execute up to one million requests in a network of 1000 nodes in about four hours using a Pentium IV 3.2 GHz. This CPU time is satisfactory, given the fact that Wang et al. [2002] needed up to 50 hours for such a simulation. Moreover, by increasing the number of requests, the execution time increases as well in an absolutely linear way, indicating that CDNsim scales efficiently as the number of requests.

-User-demand models. To produce different user-demand models, we used a client-request stream generator that captures the main characteristics

ACM Transactions on Modeling and Computer Simulation, Vol. 20, No. 2, Article 10, Publication date: April 2010.

10:19

#### 10:20 • K. Stamos et al.

				Distinct		
Requests	Objects	Zipf	Pareto	Objects %	Memory (MB)	CPU Time (Sec)
985810	100000	0.75	1.2	10	1416.61	6509.07
990792	300000	0.75	1.2	30	3253.33	7871.14
920694	800000	0.75	1.2	80	7887.69	9032.77
970446	300000	0.01	1.2	30	3254.27	8920.26
965839	300000	0.25	1.2	30	3252.95	7862.26
954703	300000	0.5	1.2	30	3247.24	7414.79
990792	300000	0.75	1.2	30	3253.33	7871.14
950211	300000	1	1.2	30	3255.18	6787.9
990792	300000	0.75	1	30	3234.03	7659.38
990792	300000	0.75	1.2	30	3253.33	7871.14
990792	300000	0.75	2	30	3256.06	7144.15

Table IV. Request Stream Parameters

of Web users, behavior [Katsaros et al. 2008]. This generator produces a synthetic workload by using mathematical models and stochastic processes. Here, we produced different user-demand models by varying the following parameters: Zipf slope of the popularity distribution, the Pareto heavy-tail index of the size distribution, and the percentage of unique objects inside the request stream. These parameters usually have a significant impact on workload generation. For the experiments, we used a topology of 1008 routers, 100 surrogate servers, and the LRU (least-recently-used) cache replacement policy in CDNsim surrogate servers. The summary of results is recorded in Table IV. For the percentage of distinct documents of the total number of requests, we used the values 10%, 30%, and 80%. As the percentage increases, we observe an increment in the CPU time. This is expected because LRU policy suffers from a high miss ratio. The cache misses lead to intersurrogate server traffic and, consequently, high CPU time. Moreover the memory increases as the number of objects increases. For the Zipf slope, we used a variety of values from 0.01 up to 1. In general, a steep slope favors the LRU; the best CPU time is observed at the maximum value of Zipf. On the contrary, for value 0.01 we have the most CPU time, while the intermediate values do not show any significant fluctuation. The memory consumption appears to be the same. Finally, the Pareto distribution does not seem to affect memory consumption or CPU time. To sum up, the dominant factor that increases memory usage in CDNsim is the number of objects, while the CPU time is affected by the performance of the cache replacement policy.

*—Redirection policies.* CDNsim offers the following request redirection policies: cooperative closest server, cooperative server load-balance, cooperative random server selection, and noncooperative. These policies can be combined with the options of having a pull- or push-based outsourcing scheme given the intial surrogate server content. Table V summarizes the memory usage and CPU time of the experiments conducted with all the redirection policies. We used 1000 routers, 100 surrogate servers, 50000 clients, 1000000 requests, and a Web site of 3000 objects; the surrogate server caches were initially empty (pull-based) while running LRU. From the experiments it seems that the observed values for memory consumption are quite similar for all the

Redirection Policy	Memory (MB)	CPU Time (Sec)
Cooperative closest server	563	18323
Cooperative server load balance	556	26461
Cooperative random server selection	569	29885
Non-cooperative	557	19322

Table V. Redirection Policies

policies. However, this is not the case for the CPU time. The random server selection has the highest execution time, since the requests are shared without the logic causing network traffic. The load-balance policy is the second highest; at every request, a search is performed for the least loaded server. The best time is observed for the closest surrogate policy, since all the intersurrogate server distances are precalculated, thus speeding up the search for the closest surrogate server. The noncooperative policy does not include any search; it redirects every request to the origin server upon a cache miss, leading to high traffic close to the origin server.

# 5.3 Summary

The simulation of a large-scale CDN is a memory and compute-intensive task. Its memory-intensive nature arises from the need to simulate a disk cache at each surrogate server. The larger the number of objects, the greater the memory requirements. This also happens to the network size. A larger network requires more memory. Finally, memory usage is also depended on the number of requests, since they are loaded into memory to speed up their retrieval.

The main factors that dominate the CPU requirements can be summarized as follows:

- —*The event-scheduling.* The basic simulation element that advances simulated time (not wall-clock time) in OMNeT++ and, consequently, in CDNsim, is the *message*. Messages are considered events in simulation terminology. All the information passing, signaling, and object transmission is performed in the form of a message. OMNeT++ is responsible for scheduling the messages according to their timestamps and priorities. During a typical CDNsim simulation, several million messages are generated. It is evident that the scheduler's complexity can easily be a bottleneck for efficient performance. OMNeT++ implements the binary heap structure for future event set (FES) scheduling, which is a standard structure in discrete-event simulation systems, demonstrating the best performance in most cases.
- -*Client-request scheduling.* Each client maintains a queue of waiting requests to be performed. The requests are sorted by their timestamps, once at the beginning of the simulation. Every new request (i.e., retry) is added at the head of the queue. Therefore, the complexity of removing/adding a single request is O(1). The overall time scales linearly as the number of requests increases.
- -Request life-cycle. By the time a new request is generated, it was processed by many modules. The goal of CDNsim is to handle millions of requests

ACM Transactions on Modeling and Computer Simulation, Vol. 20, No. 2, Article 10, Publication date: April 2010.

10:21

# 10:22 • K. Stamos et al.

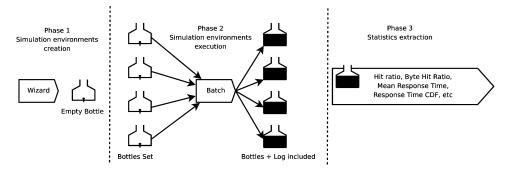


Fig. 11. CDNsim: From the user's perspective.

efficiently. Therefore, each request is passed only by references between modules, avoiding redundant copies (memory and CPU friendly). Each module is responsible for moving the request to the next processing module.

-*Cache management*. The surrogate server caches are usually hot-spots, since millions of accesses are performed. The performance of the cache depends on the cache management algorithms implemented and the respective data structures. CDNsim uses priority queues for the major cache replacement algorithms (LRU, LFU, SIZE).

To sum up, our experiments have shown that CDNsim scales linearly in terms of network size and number of requests. Using a common commercial PC with 2 GB of RAM, the user is able to run simulations with more than 5000 nodes and several millions of requests within a few hours.

# 6. CDNSIM: FROM THE USER'S PERSPECTIVE

CDNsim provides a set of utilities for preparing and executing the simulation environment. The simulation environment includes all the necessary input files, configurations, libraries, and executables to perform a simulation. Furthermore, CDNsim provides utilities for extracting statistical results. Figure 11 depicts the phases that a user may follow in order to simulate a CDN. These phases are described in detail in the following sections.

# 6.1 Phase 1. Simulation Environments Preparation

During the first phase, the user is driven by a wizard to prepare the simulation environments to be executed, which are all bundled into a compressed archive, the so-called *bottle*. Bottles are self-contained simulation environments ready to be executed. However, the procedure of manually creating input for the simulator is a cumbersome task because a lot of parameters and files are involved. The CDNsim wizard saves significant time by organizing the basic parameters and by validating user input making the bottles creation an easy task. The wizard is written in Python (http://www.python.org/) and the GUI components in wxPython (http://www.wxpython.org/), a blending of the wxWidgets C++ class library(http://wxwidgets.org/) with the Python programming language. Figures 12 to 16 depict the CDNsim wizard running on Linux with KDE 4.0.1.

10:23

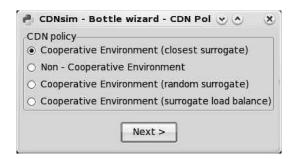


Fig. 12. CDN policy management.

In the first step (Figure 12), the user selects whether the CDN surrogate servers will cooperate or not with others upon cache misses. There are four different flavors concerning the cooperative policy namely "closest surrogate," "random surrogate," and "surrogate load balance". In the second step, depicted in Figure 13, the network topology is defined. The user provides a graph file describing the network backbone and the link speed in Mbps [Zegura et al. 1996]. The user may further tune the placement of the surrogate servers in the network by altering the corresponding network NED file. There are options concerning the number of connections for consuming services (outgoing) and the number of connections for serving (incoming). Moreover, the user may optionally define how the clients should behave upon a denial of service, that is, whether to retry or not. Network topology parameters can be tuned further, including TCP/IP options, by modifying the appropriate configuration files inside the bottle. The user is not limited to a specific network type since any network flavors can be used as input.

In the next step (Figure 14), the user should input a file that describes the object attributes and a file that represents the traffic generated by the clients during the simulation. The first one includes information such as the size of an object, while the second includes the timestamps of the clients' requests. These files can be either real (i.e., Apache logs and a real Web site) or artificially generated by any third-party tool (e.g., Medisyn [Tang et al. 2003]).

In the forth step, the surrogate servers cache attributes are configured. The user inputs a configuration file that describes the content, capacity, and cache outsourcing policy (push/pull) of each surrogate server. This enables a user to configure a CDN simulation setup with multiple outsourcing policies. As shown in Figure 16, the path of CDNsim libraries, OMNeT++ and INET installations are required. CDNsim libraries model all the CDN infrastructure and are loaded at runtime by the INET's main executable along with the OMNeT++ libraries. Furthermore, the output directory must be set and a representative name for the bottle is created. By pressing the "CREATE BOTTLE" button, all the input is verified and a bottle is created.

To sum up, these four steps can be followed many times in order to create a set of bottles. Advanced tuning of simulation can be performed by editing the bottles' content.

# 10:24 • K. Stamos et al.

	Workspace/NetworkTop	ologies/as3037	open
	Links speed	in Mbits/sec (	1000
		Outgoing co	1000
Number of Client Gr		2 Mean waiting t	ime per retr
		Outgoing	connection
Number of Surroga	te servers 10000	Incoming	1000

Fig. 13. Network topology management.

Website	[//CDNsim/Workspace/Dataset/ObjectsSizes]	open	
Traffic	DNsim/Workspace/Dataset/ClientsRequests	open	

Fig. 14. Datasets.

# 6.2 Phase 2. Simulation Environments Execution

Assuming that we have created a large number of bottles, we need to execute each one to get the simulations results. This task is too time-consuming to be performed manually by the user. To increase the user's productivity, we offer a shell script, which sequentially processes all the bottles with the following

ement/Cooperat	tiveProxyCac	hes-LRU	open
	-		
city to fit exact	ly the object	s in placeme	ent file 🛛
		_	
			city to fit exactly the objects in placeme

CDNsim: A Simulation Tool for Content Distribution Networks • 10:25

Fig. 15. Content management.

th/CDNsim/CDNsim_dev/CDNsim/CDNsimlib	set dir
smith/CDNsim/CDNsim_dev/INET-20061020	set dir
cksmith/CDNsim/CDNsim_dev/omnetpp-3.3	set dir
/home/kstamos/Blacksmith/CDNsim/CDNsin	set dir
ottle's name experiment-1	
>> KREATE BOTTLE <<	
	[smith/CDNsim/CDNsim_dev/INET-20061020] [cksmith/CDNsim/CDNsim_dev/omnetpp-3.3] [/home/kstamos/Blacksmith/CDNsim/CDNsim] pottle's name [experiment-1]

Fig. 16. Bottles' creation.

procedure: each bottle is uncompressed, the respective simulation is executed, and the bottle is recompressed, including the simulation output. Using this script the user is able to execute a large number of unattended simulations. All the script activities are kept in log files.

CDNsim also offers developers a way to inspect the simulator internals for debugging as well as an attractive way to present a model. This is supported by the graphical environment that is provided by OMNeT++. A sample is depicted in Figure 17. The user is able to start, pause, and speed up a simulation or down. The network is depicted as interconnected nodes, whose the internal operations could be inspected. Network activity is animated, so the user is able to watch the packet transmissions and examine the content of each packet, bandwidth consumption, and so on. Further information can be found in the OMNeT++ manual.

### 6.3 Phase 3. Statistics Extraction

The final phase includes the extraction of statistics. Once a bottle is executed, the simulation log is recorded. The log can be considered as a flat file containing raw information about the state of the simulator at various timestamps and events. The resulting log is parsed by the appropriate utility to produce the statistics at the end of the simulation. Since we deal with raw data, we may

#### 10:26 • K. Stamos et al.

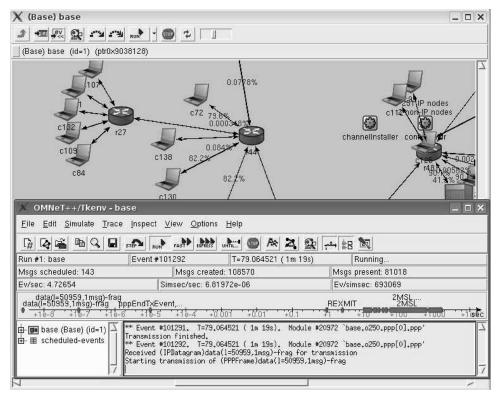


Fig. 17. Simulation visualization.

produce statistics other than the defaults provided by the tool, or even apply data-mining techniques. The default statistics are summarized in the following paragraphs.

*Client-side statistics*. These statistics refer to the clients' activities, that is, requests for objects. These are:

- *—Number of satisfied requests.* This is the total number of client-to-CDN requests that are served successfully. Not all requests are satisfied due to denial of service caused by increased surrogate server loads.
- —*Number of failed requests.* This is the number of client-to-CDN requests that have not been served. To reduce this number, we may reduce the mean interarrival time of the requests, increase the surrogate server connections, and increase the network speed.
- *—Mean response time.* This is a measurement that indicates how fast a client is satisfied. It is defined as  $\frac{\sum_{i=0}^{N-1} t_i}{N}$ , where N is the number of satisfied requests and  $t_i$  is the response time of  $i^{th}$  request. The response time starts at the timestamp when the request begins and ends at the timestamp when the connection is closed.

- *—Response time CDF.* The cumulative distribution function (CDF) denotes the probability of having response times lower or equal to a given response time. The goal of a CDN is to increase the probability of having response times around the lower bound of response times.
- —*Request distribution through time.* This is a representation of the request response times through time. The *x* axis represents the requests sorted by their start timestamps. The *y* axis is the response time of the corresponding requests. This is especially useful, since we may detect time-related phenomena and easily observe problematic behaviors during a flash crowd event.
- *—Mean retries.* Upon a denial of service, the client should perform an action. Either the denied request is considered as failed or a retry is performed according to the configuration (Figure 13). The mean retries are defined as  $\frac{\sum_{i=0}^{C-1} r_i}{C}$ , where *C* is the number of clients and  $r_i$  is the number of retries that the *i*<sup>th</sup> client performed. Values above zero suggest network performance issues.
- —*Mean waiting time.* Between retries, the clients wait for a specified amount of time according to an exponential distribution configured by the wizard (Figure 13). This emulates a client that "hits" the reload button of the Web browser randomly when the connection timesout. The mean waiting time is defined as  $\frac{\sum_{i=0}^{C-1} w_i}{C}$ , where  $w_i$  is the total waiting time of the  $i^{th}$  client.

*Server-side statistics.* These statistics are focused on the operations of the surrogate and origin servers. In summary:

- *—Hit ratio.* This is the percentage of the client-to-CDN requests that resulted in a cache hit. High values indicate high-quality content placement of the surrogate servers.
- *—Byte hit ratio.* This is the hit ratio expressed in bytes, meaning that instead of requests we count the corresponding bytes of the requests. High values indicate optimized space usage and lower network traffic.
- -Load. This refers to the average percentage of connections that are active in serving clients. Each network element has a finite connections capacity, that is, the number of clients that can be served simultaneously. Values close to 0.9 indicate an unstable system.
- -Origin requests percentage. This refers to the percentage of satisfied requests that redirected to the origin server. Low values indicate good CDN performance and accurate content selection.

*Network statistics.* All network operations run on top of TCP/IP, so several measurements can be extracted concerning network topology. Specifically:

- *—Handshake time.* This is the time required for a connection to be opened. It includes the classic three-way handshake. During a flash crowd event, the values are significantly higher.
- *—Bit error rate.* CDNsim is able to simulate transmissions including packet errors. This adds to the realism of the model, and can be recorded for statistical analysis.

#### 10:28 • K. Stamos et al.

- *—Network delay.* This is the amount of time the arrival of a message is delayed when it travels through a channel. Propagation delay is specified in seconds.
- -Data rate. The data rate is specified in bits/second, and it is used to calculate transmission delay. The sending time of the message normally corresponds to the transmission of the first bit, and the arrival time of the message corresponds to the reception of the last bit.
- —*Net utility.* This is a value that expresses the relation between the number of bytes of the content served against the number of bytes of the pulled content (from origin or other surrogate servers) [Mortazavi and Kesidis 2006]. It is bounded to the range [0, 1] and provides an indication about CDN performance. High net utility values indicate a good content outsourcing policy and improved mean response times for the clients. Further details are available in the next section.

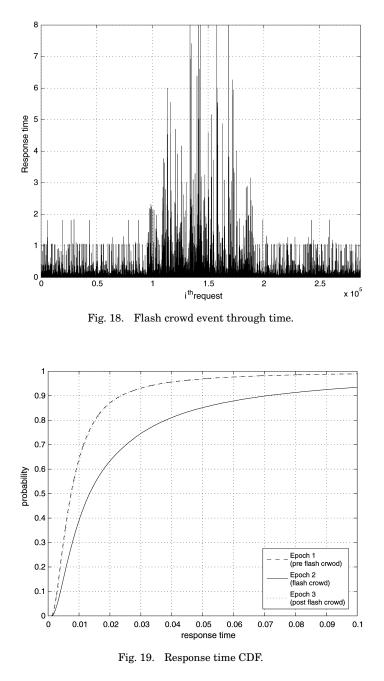
#### 7. CDNSIM: USE CASES

#### 7.1 Flash Crowd Event

In this section we demonstrate a flash crowd event simulated by CDNsim, along with the respective results and model behavior. In general, during a flash crowd event, significantly higher response times are expected. CDNsim captured this behavior correctly. In this context, we built an AS network topology consisting of 100 surrogate servers, 1 origin server, 3037 routers, and 39847 clients. The network links were 1 Gbps. The trace file contained 286758 requests. More specifically, the trace file was equally split into three consecutive parts, that is, epochs. The first epoch (preflash crowd event) contained requests with a mean interarrival time of 0.6 seconds. The second epoch (flash crowd event) contained requests for the CDN. The third epoch (postflash crowd event) reflected the relaxation phase right after the flash crowd event. The mean interarrival time was 0.6 sec.

Figure 18 depicts the evolution of a flash crowd event through time. The x axis represents the requests sorted by their timestamps (the time a request was submitted to CDN), while the y axis is the respective response time. As time progresses during the flash crowd event (epoch 2), the observed response times become greater and unstable. A peak is reached in the middle of the flash crowd event. The system becomes less loaded, reaching stability again upon entering the third epoch, showing normal activity as in the first epoch. The CDF of the response time is illustrated in Figure 19. The x axis refers to the response time, while the y axis refers to the probability of having a lower response time than a given value in the x axis. The continuous line shows the pathological behavior of the network, as the probability of having low response time is quite lower than epochs 1 and 3.

Another characteristic of flash crowd events is the increased time for establishing connections. This measurement is available through the TCP sockets used by the clients to connect with the CDN. Figure 20 illustrates the handshake times for CDF. The x axis refers to the handshake time, while the y



axis to the probability of having lower handshake times than a given value in the x axis. As expected, the probability of estabilishing a quick connection is significantly lower during epoch 2. CDNsim managed to capture this network behavior.

#### 10:30 K. Stamos et al.

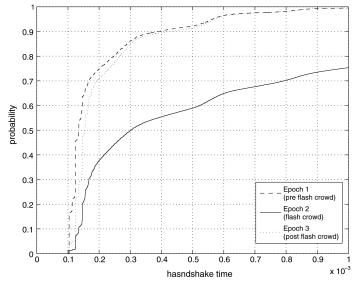


Fig. 20. Handshake time CDF.

# 7.2 CDN Pricing

In this section, we present a scenario where a CDN has a contract with a Web content provider. The CDN outsources content on behalf of a content provider and charges according to usage based on pricing function. The ultimate goal is to identify the final cost for the content provider under a CDN infrastructure. In this context, we are mainly focused on capturing the CDN usage via a *net utility* measure. Then, the respective net utility of the CDN can be easily translated into a price for the services offered.

The monetary cost of the Web content provider is defined in Hosanagar et al. [2006] using Eq. (1) below, where  $U_{CDN}$  is the final cost of a Web content provider under a CDN infrastructure; V(X) is the benefit to the content provider by responding to the whole request volume X;  $\tau(N)$  is the benefit per request from faster content delivery through a geographically distributed set of NCDN surrogate servers;  $C_o$  is cost of outsourcing content delivery; P(u) is the usagebased pricing function; and *u* is the CDN net utility.

$$U_{CDN} = V(X) + \tau(N) \times X - C_o - P(u) \tag{1}$$

Regarding the usage-based pricing function, we should define the CDN net utility. We quantify a net utility  $u_i$  of a CDN surrogate server *i* by using Eq. (2), see, for example, Mortazavi and Kesidis [2006] for a similar utility for a p2p system. The intuition in this metric is that a surrogate server is considered useful (high net utility) if it uploads content more than it downloads, and vice versa. The parameter  $\xi$  is the ratio of the uploaded bytes to the downloaded bytes. The resulting net utility ranges to [0, 1]. The value  $u_i = 1$  is achieved if the surrogate server uploads only content ( $\xi = \infty$ ). On the contrary, the value  $u_i = 0$  is achieved if the surrogate server downloads only content ( $\xi = 0$ ). In the case of equal upload and download ( $\xi = 1$ ), the resulting value is  $u_i = 0.5$ .

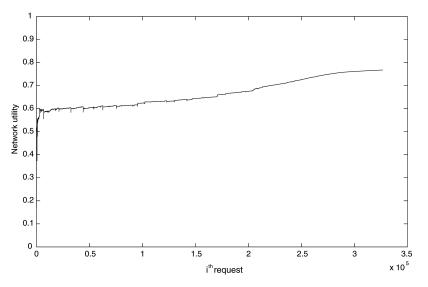


Fig. 21. Net utility of a surrogate server through time.

Finally, the CDN net utility *u* can be expressed as the mean of the individual utilities of each surrogate server.

$$u_i = \frac{2}{\pi} \times \arctan(\xi) \tag{2}$$

In order to observe the net utility in action, we set up a simulation with 100 surrogate servers, 1008 routers, a Web content provider with 300000 pages, and 1000000 requests. The redirection policy was set to the cooperative closest surrogate server, and the caches were, initially, all empty, running LRU. Figure 21 records the net utility of a surrogate server through time. The *x* axis represents the order of the requests sorted by their time of arrival, while the *y* is the respective net utility using Eq. (2). As expected, there is a warm-up phase at the beginning of the curve where the cache starts to fill with objects. The initial net utility is 0.5, as no content was uploaded or downloaded, and for a short time period it was below 0.5, reflecting the initial content pull to fill the cache. As time progressed, the net utility improved, since the cache hit ratio improved, leading to fewer downloads. The curve reaches a plateau at 0.77, indicating performance limits, given the current configuration and traffic. The CDN net utility is the mean of all the measurements of all surrogate servers, and in our case it is 0.5859 with standard deviation of 0.0340.

# 8. CDNSIM IN PRACTICE

CDNsim can be used to evaluate the performance of a CDN infrastructure. Its simulation environment allows researchers and software practitioners to develop state-of-the-art policies as well as address new research pathways in the area of CDNs. Moreover, the analysts of a real CDN provider are able to inspect a content service during its pre- and postservice release life-cycle.

#### 10:32 • K. Stamos et al.

#### 8.1 CDNsim Validation

According to Sargent [2005], in order to validate a simulated model, it should be compared with another reference model either real or simulated (provided that it is validated). In the context of CDNs, several measures should be considered for benchmarking, such as mean response time, cache hit ratio, and byte hit ratio. Advanced network monitoring should also be performed, including TCP/IP traffic, DNS redirection, and internode interaction.

Considering that there is no CDN simulation model in the literature (more details in Section 2) that shares common characteristics with CDNsim (e.g., supports TCP/IP networking), no validation can be performed. Another approach is to validate CDNsim with the existing academic CDNs (CoDeeN, CoralCDN, Globule). As we mentioned in Section 2 on related work, the CoDeeN and CoralCDN infrastructures are built upon Planetlab. However, these testbeds cannot be used to validate CDNsim, since we do not have full knowledge of the Planetlab network topology. Specifically, there cannot be a precise bandwidth measurement and network topology structure mapping for the Planetlab infrastructure. This problem is an open research issue [Lee et al. 2005], and is out of the scope of this article. Hence, both CoDeeN and CoralCDN are treated as "black boxes"; we are not aware of DNS redirections, cache hits and misses, or even details such as the maximum connections per node. Globule is also treated as a "black box," since it was implemented as a third-party module for the Apache HTTP server. Globule requires individuals to voluntarily install the module in their machines. Moreover, we are still not able to extract a precise network topology from the Globule CDN. Hence, no comparison with CDNsim can be performed due to insufficient knowledge of the reference system.

Thus, CDNsim was validated by the OMNeT++ community [Varga a], since CDNsim was built upon the OMNeT++ framework. Actually, it was announced by the official site of OMNeT++. CDNsim's reliability is also reflected by the fact that there are a growing number of publications<sup>1</sup> that use CDNsim in their experimentation. Therefore, we believe that CDNsim has reached a level of maturity that enables researchers to use it for production.

#### 8.2 From the Perspective of Researchers

CDNsim has been used in the following CDN research issues to provide new insights and perspectives:

-Content delivery practices. Several issues are involved in CDNs because there are different decisions related to where to locate surrogate servers, which content to outsource, and which practice to use for (selected content) outsourcing. It is obvious that each decision made about these issues results in different costs and constrains for CDN providers. In this framework, CDNsim has been used to evaluate a wide range of policies [Pallis et al. 2005, 2006; Sidiropoulos et al. 2008]. Furthermore, CDNsim has been used to explore the

 $<sup>^1\</sup>mathrm{A}$  list of publications where CDNsim is involved can be found in http://oswinds.csd.auth.gr/~ cdnsim/#Publications.

ACM Transactions on Modeling and Computer Simulation, Vol. 20, No. 2, Article 10, Publication date: April 2010.

benefits of caching in a CDN infrastructure [Stamos et al. 2006]. With such an approach, the surrogate servers may act simultaneously, both as proxy servers and content replicators.

- —*Pricing CDN services.* Pricing CDN services is a challenging problem faced by managers and CDN providers. Deployment of new services, such as *Edgesuite*, are accompanied by open questions regarding pricing and service adoption. Hosanagar et al. [2006] developed an analytic model to analyze optimal pricing policies for CDNs. This model extracts useful conclusions for the infrastructure of CDNs. In Hosanagar et al. [2006], CDNsim was used in order to prove that the conclusions above can be validated in a realistic simulation environment.
- —*Peering for CDNs.* Peering for CDNs is gaining popularity among researchers in the scientific community. Several approaches are being explored ways to find peer CDNs. However, several critical issues (i.e., When to peer? How to peer?) should be addressed. Pathan [2007], presents a novel architecture of a virtual organization (VO)-based model for forming peering CDNs. CDNsim is used to demonstrate the behavior and effectiveness of the developed policies to ensure effective peering among CDNs. It can also be utilized to evaluate the best practices and new techniques for load measurement, request redirection, and content replication in the proposed framework for peering CDNs. According to the authors, CDNsim is suitable for simulating the peering CDN framework under realistic traffic, workload and replication conditions.

CDNsim might also offer new perspectives for researchers in order to evaluate and validate their proposed approaches. Some applications that indicate where CDNsim could be used as a simulation testbed may be the following:

- —Security of CDNs. The rapid growth of business transactions conducted on the Internet has drawn much attention to the problem of data security of CDNs [Yao et al. 2007]. In this context, secure content delivery protocols should be proposed in order to maintain content integrity (the delivered content modified by unauthorized entities should not be accepted) and confidentiality (the delivered contents cannot be viewed by unauthorized entities, including unauthorized proxies and other users besides the requester). The high extensibility of CDNsim allows researchers to adapt the proposed protocols (e.g., iDeliver [Yao et al. 2007]) into its infrastructure.
- -CDNs on the sensor Web. Content delivery on the sensor Web is a topic of emerging interest and importance in the academic and industrial communities [Balazinska et al. 2007]. In general, the sensor Web is a distributed sensing system in which information is globally shared and used by wired and wireless platforms. Considering that the CDN infrastructure may be either wired or wireless, CDNs or CDN-like overlay networks will play a key role in the evolution of large-scale sensor network deployments. Specifically, the worldwide sensor Web requires a distributed data management infrastructure, such as a CDN, since sensors are geographically distributed and produce data at high rates. Sensor data will be stored near its source, and data processing and filtering will be pushed to the edges. Thus, such overlay

#### 10:34 • K. Stamos et al.

network structures may facilitate and optimize the management and delivery of static or streaming content over the sensor Web. In addition, such an architecture will reduce bandwidth requirements, enable parallel processing of sensor feeds, and finally achieve a delicate balance among the load of sensors.

- -Mobile CDNs. The recent advances in mobile content networking (e.g., GSM/3G, WiFi, etc.) enable the wireless network infrastructures to support bandwidth-intensive services such as streaming media, mobile TV, and so on. Taking into account that mobile user appetites for information is expected to keep growing, we need innovative techniques that can improve information dissemination. In this context, mobile CDNs are deployed within the range of a wireless network (e.g., cellular network, WiFi) and offer high-quality services for delivering dynamic data and rich multimedia content to mobile devices [Eriksson et al. 2008; Loulloudes et al. 2008]. Specifically, the network infrastructure in mobile CDNs is de-composed into the two following components: (a) the wired network infrastructure, and (b) the wireless network infrastructure. The former is an infrastructure responsible for the wired environment of the CDN; it provides the communication links that connect origin servers with surrogate servers and surrogate servers with network elements (e.g., switches, routers, 3G/GSM-enabled base stations (BS), Wi-Fi enabled access points (AP)). On the other hand, the wireless network infrastructure is responsible for enabling communication and information dissemination among static and mobile users in the wireless environment of mobile CDN. CDNsim can be used as a testbed for simulating the wired network infrastructure of a mobile CDN. CDNsim can also be extended through the development of new add-on modules that will allow the support of mobile CDNs. For instance, there are various mobile, ad-hoc and sensor simulation frameworks based on OMNeT++.
- -*P2P, GRID and agent technologies in CDNs.* Since CDNs are complex largescale distributed systems, their development may be supported by the new emerging technologies of P2P, GRID, and Agents, which, respectively, offer dynamism, robustness, and intelligence [Fortino and Russo 2007]. The integration of such technologies is a challenging issue, which is being undertaken in several Web application domains, such as distributed information retrieval and data mining [Luo et al. 2007]; large-scale service-oriented systems for the semantic Web [Li et al. 2004], and provision of multimedia services [Bruneo et al. 2005]. The successful exploitation and integration of these paradigms and technologies under a CDN infrastructure would provide an efficient way to cope with the aforementioned issues and would contribute significantly to the development of more efficient CDNs. The CDNsim architecture can easily enhance the aforementioned emerging technologies.

# 8.3 From the Perspective of Software Practitioners

CDN providers are interested in maximizing the benefit of their network infrastructure. To achieve this, the software practitioners design proprietary algorithms that manage the content effectively. The natural derivative of such

activity is the creation of a new product. In the context of CDNs, the product is usually a new content delivery service, like streaming video, large files delivery. Although each service<sup>2</sup> may differ from the others in terms of functionality, a common set of periods in the lifetime of every service can be identified, where CDNsim can be of use:

- -Before service release. This period includes the development process of the service before its release to the users. CDNsim could be of use at the early development stages. It can be used to design and implement prototypes that give shape to the initial product ideas. Once the prototyping is done, it can be used to perform an *in vitro* evaluation of performance and behavior under various network configurations and traffic patterns. CDNsim could significantly reduce the infrastructure investments during the testing and prototyping stages until a certain level of maturity is reached. Then, evaluation is performed at the real CDN infrastructure. A real-world example of the concept of prototyping and testing that could potentially be performed by CDNsim is the recent high definition video streaming by AKAMAI. Another tool that can be used to predict the performance and execution time of a distributed application is P2PPerf [Ernst-Desmulier et al. 2007].
- —After service release. By the time of its release to the wider public, a service should have passed a set of testing suites. Additionally, there is a set of documented conclusions about its behavior and performance. However, as the product is being used under untested circumstances, its behavior may divert from the initial conclusions. CDNsim may be used to reproduce a problematic or unexpected situation, aiding the analysts to explain *why* an observed behavior is reached. Therefore, CDNsim could be used for continuous evaluation without disrupting the deployment of the service. Since the environment in which a service runs is not static, CDNsim might act as a mechanism for preventing unwanted situations before they happen. For instance, the necessity for predicting behavior and preventing disaster was apparent before a worldwide broadcast of a world soccer championship by Limelight Networks [LimeLight ].
- —Service evolution in time. Eventually, a service will reach a certain level of maturity, stability, and correctness. However, the "habitat" of the service (network configurations, typical user populations, current technologies) is constantly evolving. A representative example is the increment in fast Internet connections and the fact that IPv6 will become a necessity since the available IP addresses are shrinking. CDNsim could be used to perform a *what-if* analysis. How does the service scale with larger user populations? Can the service and the existing infrastructure keep up with much faster connections that currently are not available? These questions could be addressed by setting up the respective network configurations in CDNsim. Failing to predict the long-term evolution could result in loss of clients due to not investing in an upgraded infrastructure in time.

<sup>&</sup>lt;sup>2</sup>We use the term *service* to refer to any content delivery service.

ACM Transactions on Modeling and Computer Simulation, Vol. 20, No. 2, Article 10, Publication date: April 2010.

#### 10:36 • K. Stamos et al.

#### 9. CONCLUSION

With the emergence of the Web, the leading use of the Internet has become content delivery. In this context, CDNs appear to provide a delicate balance between costs (for Web content providers) and quality of services (for Web customers). Considering that CDNs are in an early development phase, a vast amount research has mainly focused on developing Web data management policies on the infrastructure of CDNs. However, a reliable, efficient, and scalable simulation system which will simulate in great detail, the CDN infrastructure has not been developed as yet. Thus, this work intends to cover this gap, by presenting an efficient simulation tool for CDNs.

To sum up, CDNsim opens new perspectives to the research community because it is the first simulation tool for CDNs. Specifically, CDNsim is designated to provide a realistic simulation for CDNs, simulating the surrogate servers, the TCP/IP protocol, and the main CDN functions. The main advantages of this tool are its high performance, its extensibility, and its user interface used to configure its parameters.

# APPENDIX: THE OMNET++ FRAMEWORK

The objective modular network test-bed in C++ (OMNeT++) is a public-source, component-based, modular simulation framework. It has been used to simulate communication networks and other distributed systems. The OMNeT++ model is a collection of hierarchically nested modules. The top-level module is called system module or network. This module contains one or more submodules each of which could contain other submodules. The modules can be nested to any depth, and hence it is possible to capture complex system models in OMNeT++.

Modules are distinguished as being either simple or compound. A simple module is associated with a C++ file that supplies the desired behaviors that encapsulate algorithms. Simple modules form the lowest level of the module hierarchy. Users implement simple modules in C++ using the OMNeT++ simulation class library. Compound modules are aggregates of simple modules, and are not directly associated with a C++ file that supplies behaviors.

Modules communicate by exchanging messages. Each message may be a complex data structure. Messages may be exchanged directly between simple modules (based on their unique IDs) or via a series of gates and connections. Messages represent frames or packets in a computer network. The local simulation time advances when a module receives messages from another module or from itself. Self-messages are used by a module to schedule events at a later time. The structure and interface of the modules are specified using a network description language. They implement the underlying behaviors of simple modules. Simulation executions are easily configured via initialization files, which track the events generated and ensure that messages are delivered to the right modules at the right time.

To take the advantage of the preceding features of OMNeT++, we have chosen it as the framework for the CDNsim. Its salient features include the

following:

- —It allows the design of modular simulation models, which can be combined and reused in a flexible way. This allows the modeling of various client types and network elements in CDNsim.
- —It composes models with any granular hierarchy. This enables a detailed modeling of the various network elements, such as surrogate server caches and services.
- —The object-oriented approach of OMNeT++ allows the flexible extension of the base classes provided in the simulation kernel. Following the same approach in CDNsim, a generic architecture is defined and all customized CDN elements are subclasses.
- —Model components are compiled and linked with the simulation library, and one of the user interface libraries, to form an executable program. One user interface library is optimized for command line and batch-oriented execution, while the other employs a graphical user interface (GUI) that can be used to trace and debug the simulation. This enables CDNsim to be used for mass experimentation, and careful step-by-step system monitoring.
- -It offers an extensive simulation library that includes support for input/output, statistics, data collection, graphical presentation of simulation data, random number generators, and data structures.
- --OMNeT++ simulation kernel uses C++, which makes it possible to be embedded in larger applications.
- --OMNeT++ models are built with the NED language and omnetpp.ini and do not use scripts, which makes it easier for various simulations to be configured.
- —INET, which is an extension of OMNeT++, offers a large suite of network protocols such as TCP/IP. Thus, we are able to design a CDN simulation environment as an overlay network on top of an Internet topology, just like the actual CDNs.

#### ACKNOWLEDGMENTS

The authors appreciate and thank the anonymous reviewers and CDNsim users for their valuable comments and suggestions, which have considerably contributed in improving CDNsim.

#### REFERENCES

- AKAMAI REPORT. 2008. The state of the Internet. 1, 2, 2nd quarter 2008. http://www.akamai.com/stateoftheinternet/.
- ALZOUBI, H. A., RABINOVICH, M., AND SPATSCHECK, O. 2007. MyXDNS: A resquest routing DNS server with decoupled server selection. In Proceedings of the 16th International Conference on the World Wide Web. 351–360.
- ARMOUR-BROWN, C., FITZHARDINGE, J., HUGHES, T., NETHERCOTE, N., MACKERRAS, P., MUELLER, D., SE-WARD, J., ASSCHE, B.V., WALSH, R., AND WEIDENDORFER, J. Valgrind instrumentation framework for building dynamic analysis tools. http://valgrind.org/.
- BALAZINSKA, M., DESHPANDE, A., FRANKLIN, M.J., GIBBONS, P. B., GRAY, J., HANSEN, M., LIEBHOLD, M., NATH, S., SZALAY, A., AND TAO, V. 2007. Data management in the worldwide sensor Web. *IEEE Pervasive Computi.* 6, 2, 30–40.

#### 10:38 • K. Stamos et al.

- BEKTAS, T., CORDEAU, J.-F., ERKUT, E., AND LAPORTE, G. 2008. Exact algorithms for the joint object placement and request routing problem in content distribution networks. *Comput. Oper. Res.* 35, 12, 3860–3884.
- BEKTAS, T. AND OUVEYSI, I. 2008. Mathematical models for resource management and allocation in CDNs. Lecture Notes in Electrical Engineering, vol. 9, Springer, Berlin, 225–250.
- BENT, L., MICHAEL, R., GEOFFREY, V. M., AND ZHEN, X. 2004. Characterization of a large Web site population with implications for content delivery. In *Proceedings of the 13th International Conference on the World Wide Web*. 522–533.
- BRUNEO, D., ZAIA, A., AND PULIAFITO, A. 2005. Agent-based middleware to access multimedia services in a Grid environment. *Multiagent Grid Syst.* 1, 1, 41–59.
- CHEN, Y., QIU, L., CHEN, W., NGUYEN, L., AND KATZ, R. H. 2003. Efficient and adaptive Web replication using content clustering. *IEEE Select. Areas Comm.* 21, 6, 979–994.
- CLARK, D., SHENKER, S., AND FALK, A. 2007. Global environment for network innovations. Tech. rep., Geni.
- $CoDeeN.\ CoDeeN: A\ CDN\ for\ PlanetLab.\ http://codeen.cs.princeton.edu.$
- CORAL. CORAL CDN. http://www.coralcdn.org.
- DHAMDHERE, A. AND DOVROLIS, C. 2008. Ten years in the evolution of the internet ecosystem. In *Proceedings of the 8th ACM SIGCOMM Conference on Internet Measurement* (IMC'08). ACM, New York, 183–196.
- DIJKSTRA, E. W. 1959. A note on two problems in connection with graphs. *Numer. Math. 1*, 1, 269–271.
- ERIKSSON, J., BALAKRISHNAN, H., AND MADDEN, S. 2008. Cabernet: Vehicular content delivery using WiFi. In *Proceedings of the 14th ACM International Conference on Mobile Computing and Networking* (MobiCom'08), ACM, New York.
- ERNST-DESMULIER, J.-B., BOURGEOIS, J., AND SPIES, F. 2007. P2PPerf: A framework for simulating and optimizing peer-to-peer-distributed computing applications. *Concurrency Comput. Pract. Exper.* 20, 6, 693–712.
- FALL, K. Network simulators. http://www-nrg.ee.lbl.gov/kfall/netsims.html.
- FORTINO, G. AND RUSSO, W. 2007. Using P2P, GRID and Agent technologies for the development of content distribution networks. *Future Generation Comput. Syst.* 24, 3 (March), 180–190.
- HOSANAGAR, K., CHUANG, J., KRISHNAN, R., AND SMITH, M. 2006. Service adoption and pricing of content delivery network (CDN) services. Tech. Rep., Social Science Research Network.
- IDSERDA, J. 2004. TCP/IP modelling in OMNeT++. Tech. Rep., University of Twente, The Netherlands.
- KANGASHARJU, J., ROBERTS, J., AND ROSS, K. W. 2002. Object replication strategies in content distribution networks. *Comput. Comm.* 25, 4, 367–383.
- KATSAROS, D., PALLIS, G., STAMOS, K., VAKALI, A., SIDIROPOULOS, A., AND MANOLOPOULOS, Y. 2008. CDNs content outsourcing via generalized communities. *IEEE Trans. Knowl. Data Eng.* 21, 1.
- KULKARNI, P., SHENOY, P. J., AND GONG, W. 2003. Scalable techniques for memory-efficient CDN simulations. In Proceedings of the 12th International World Wide Web Conference. 609–618.
- LAM, V. T., ANTONATOS, S., AKRITIDIS, P., AND ANAGNOSTAKIS, K. G. 2006. Puppetnets: Misusing Web browsers as a distributed attack infrastructure. In *Proceedings of the ACM Conference on Computer and Communications Security*. A. Juels, et al., Eds., ACM, New York.
- LAOUTARIS, N., ZISSIMOPOULOS, V., AND STAVRAKAKIS, I. 2005. On the optimization of storage capacity allocation for content distribution. *Comput. Netw.* 47, 409–428.
- LEE, S., SHARMA, P., BANERJEE, S., BASU, S., AND FONSECA, R. 2005. Measuring bandwidth between PlanetLab nodes. Tech. rep., HP Labs.
- LI, B., DENG, X., GOLIN, M. J., AND SOHRABY, K. 1998. On the optimal placement of Web proxies in the Internet: The linear topology. In *Proceedings of the IFIP TC-6 8th International Conference on High Performance Networking* (HPN'98). Kluwer, Amsterdam, The Netherlands, 485–495.
- LI, M., VAN SANTEN, P., WALKER, D. W., RANA, O. F., AND BAKER, M. A. 2004. SGrid: A service-oriented model for the semantic grid. *Future Generation Comput. Syst.* 20, 1, 7–18.
- ${\tt LIMELIGHT.\ limelightnet.\ http://www.limelightcompany.com/.}$
- LOULLOUDES, N., PALLIS, G., AND DIKAIAKOS, M. D. 2008. Information dissemination in mobile CDNs. In *Content Delivery Networks: Principles and Paradigms*. R. Buyya et. al., Eds. Springer, Berlin.

- LUO, J., WANG, M., HU, J., AND SHI, Z. 2007. Distributed data mining on agent grid: Issues, platform and development toolkit. *Future Generation Comput. Syst.* 23, 1, 61–68.
- MARKET. 2006. Content delivery networks, market strategies and forecasts (2001-2006). Tech. Rep., AccuStream iMedia Research.
- MORTAZAVI, B. AND KESIDIS, G. 2006. Model and simulation study of a peer-to-peer game with a reputation-based incentive mechanism. In *Proceedings of the Information Theory and Applications Workshop*.
- NETHERCOTE, N. AND SEWARD, J. 2007. Valgrind: A framework for heavyweight dynamic binary instrumentation. In *Proceedings of the ACM SIGPLAN Conference on Programming Language Design and Implementation* (PLDI'07). ACM, New York, 89–100.
- NGUYEN, T. V., SAFAEI, F., BOUSTEAD, P., AND CHOU, C. T. 2005. Provisioning overlay distribution networks. *Comput. Netw.* 49, 1, 103–118.
- NS. The network simulator ns-2. http://www.isi.edu/nsnam/ns.
- OLIVEIRA, C. A. S. AND PARDALOS, P. M. 2005. A survey of combinatorial optimization problems in multicast routing. Comput. Oper. Res. 32, 8, 1953–1981.
- OPPENHEIMER, D., ALBRECHT, J., PATTERSON, D., AND VAHDAT, A. 2004. Distributed resource discovery on PlanetLab with SWORD. In *Proceedings of the 1st Workshop on Real, Large Distributed Systems*.
- PALLIS, G., STAMOS, K., VAKALI, A., KATSAROS, D., SIDIROPOULOS, A., AND MANOLOPOULOS, Y. 2006. Replication based on object load under a content distribution network. In Proceedings of the 2nd International Workshop on Challenges in Web Information Retrieval and Integration.
- PALLIS, G. AND VAKALI, A. 2006. Insights and perspectives for content delivery networks. *Comm. ACM* 49, 1, 101–106.
- PALLIS, G., VAKALI, A., STAMOS, K., SIDIROPOULOS, A., KATSAROS, D., AND MANOLOPOULOS, Y. 2005. A latency-based object placement approach in content distribution networks. In *Proceedings of the* 3rd Latin American Web Congress.
- PATHAN, A.-M. K. 2007. Coordinated management and peering of content delivery networks. Tech. draft, Grid Computing and Distributed Systems Laboratory, University of Melbourne, Australia.
- PIERRE, G. AND STEEN, M. 2006. Globule: A collaborative content delivery network. *IEEE Comm.* Mag. 44, 8, 127–133.
- PLANETLAB. http://www.planet-lab.org/.
- QIU, L., PADMANABHAN, N. V., AND VOELKER, M. G. 2001. On the placement of Web server replicas. Tech. rep.
- RABINOVICH, M. AND SPATSHECK, O. 2002. Web Caching and Replication. Addison Wesley, Reading, MA.
- RAMAMURTHY, P., SEKAR, V., AKELLA, A., KRISHNAMURTHY, B., AND SHAIKH, A. 2007. Using mini-flash crowds to infer resource constraints in remote Web servers. In *Proceedings of* the SIGCOMM Workshop on Internet Network Management (INM'07). ACM, New York, 250–255.
- SARGENT, R. G. 2005. Verification and validation of simulation models. In Proceedings of the 37th Winter Simulation Conference. 130–143.
- SIDIROPOULOS, A., PALLIS, G., KATSAROS, D., STAMOS, K., VAKALI, A., AND MANOLOPOULOS, Y. 2008. Prefetching in content distribution networks via Web communities identification and outsourcing. World Wide Web J. 11, 1, 39–70.
- SPRING, N., PETERSON, L., BAVIER, A., AND PAI, V. 2005. Using PlanetLab for network research: Myths, realities, and best practices. In *Proceedings of the 2nd Workshop on Real, Large Distributed Systems*. 17–24.
- SRIPANIDKULCHAI, K., GANJAM, A., MAGGS, B., AND ZHANG, H. 2004. The feasibility of supporting large-scale live streaming applications with dynamic application end-points. In Proceedings of the ACM SIGCOMM Conference on Applications, Technologies, Architectures, and Protocols for Computer Communication. ACM, New York.
- STAMOS, K., PALLIS, G., THOMOS, C., AND VAKALI, A. 2006. A similarity-based approach for integrated Web caching and content replication in CDNs. In *Proceedings of the 10th International Database Engineering and Applications Symposium*. 239–242.

10:40 • K. Stamos et al.

- TANG, W., FU, Y., AND CHERKASOVA, L. 2003. MediSyn: A synthetic streaming media service workload generator. In Proceedings of 13th International Workshop on Network and Operating System Support for Digital Audio and Video. 12–21.
- VAKALI, A. AND PALLIS, G. 2003. Content delivery networks: Status and trends. IEEE Internet Computi. 7, 6, 68–74.
- VARGA, A. OMNeT++. http://www.omnetpp.org/.
- VARGA, A. OMNeT++ object-oriented discrete event simulation system user manual.

http://www.omnetpp.org/doc/manual/usman.html/.

- VENKATARAMANI, A., YALAGANDULA, P., KOKKU, R., SHARIF, S., AND DAHLIN, M. 2002. The potential costs and benefits of long term prefetching for content distribution. *Comput. Commun.* 25, 4, 367–375.
- WANG, L., PAI, V., AND PETERSON, L. 2002. The effectiveness of request redirection on CDN robustness. In Proceedings of the 5th Symposium on Operating System Design and Implementation. 345–360.
- WANG, L., PARK, K., PANG, R., PAI, V., AND PETERSON, L. 2004. Reliability security in the CoDeeN content distribution network. In *Proceedings of the USENIX Annual Technical Conference*.
- WATTS, D. J. AND STROGATZ, S. H. 1998. Collective dynamics of 'small-world' networks. *Nature* 393, 6684, 440–442.
- YAO, D., KOGLIN, Y., BERTINO, E., AND TAMASSIA, R. 2007. Decentralized authorization and data security in Web content delivery. In Proceedings of the ACM Symposium on Applied Computing, ACM, New York, 1654–1661.
- YOUTUBE. http://www.youtube.com/.
- ZEGURA, E. W., CALVERT, K. L., AND BHATTACHARJEE, S. 1996. How to model an internetwork. In *Proceedings of the 15th Annual Joint Conference on Computer Communications*. IEEE and Computer and Communications Society, 594–602.
- ZHANG, Y., ZHANG, Z., MAO, Z. M., HU, C., AND MAGGS, B. M. 2007. On the impact of route monitor selection. In *Proceedings of the 7th ACM SIGCOMM Conference on Internet Measurement* (IMC'07). ACM, New York, 215–220.

Received March 2008; revised November 2008; accepted February 2009